

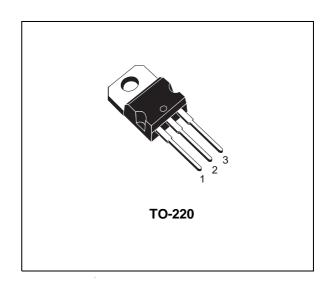
COMPLEMENTARY SILICON POWER TRANSISTORS

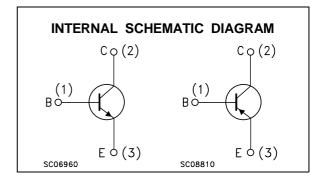
 STMicroelectronics PREFERRED SALESTYPES

DESCRIPTION

The BD909 and BD911 are silicon Epitaxial-Base NPN power transistors mounted in Jedec TO-220 plastic package. They are intented for use in power linear and switching applications.

The complementary PNP types are BD910 and BD912 respectively.





ABSOLUTE MAXIMUM RATINGS

Symbol	Parameter		Va	Unit	
		NPN	BD909	BD911	
		PNP	BD910	BD912	
V _{CBO}	Collector-Base Voltage (I _E = 0)		80	100	V
V _{CEO}	Collector-Emitter Voltage (I _B = 0)		80	100	V
V_{EBO}	Emitter-Base Voltage (I _C = 0)		Į.	5	V
I_{E},I_{C}	Collector Current		1	5	Α
Ι _Β	Base Current		Į.	5	А
P_{tot}	Total Dissipation at T _c ≤ 25 °C		90		W
T _{stg}	Storage Temperature		-65 to 150		°C
Tj	Max. Operating Junction Temperature		150		°C

For PNP types voltage and current values are negative.

October 1999 1/6

BD909 / BD910 / BD911 / BD912

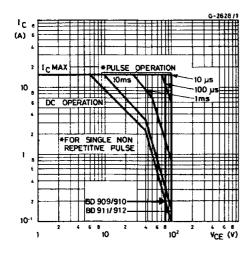
THERMAL DATA

ELECTRICAL CHARACTERISTICS (T_{case} = 25 °C unless otherwise specified)

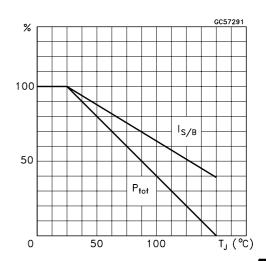
Symbol	Parameter	Test C	onditions	Min.	Тур.	Max.	Unit
І _{СВО}	Collector Cut-off Current (I _E = 0)	for BD909/910 for BD911/912 T _{case} = 150 °C for BD909/910 for BD911/912	$V_{CB} = 80 \text{ V}$ $V_{CB} = 100 \text{ V}$ $V_{CB} = 80 \text{ V}$ $V_{CB} = 100 \text{ V}$			500 500 5	μΑ μΑ mA mA
I _{CEO}	Collector Cut-off Current (I _B = 0)	for BD909/910 for BD911/912	V _{CE} = 40 V V _{CE} = 50 V			1	mA mA
I _{EBO}	Emitter Cut-off Current (I _C = 0)	V _{EB} = 5 V				1	mA
V _{CEO(sus)*}	Collector-Emitter Sustaining Voltage (I _B = 0)	I _C = 100 mA	for BD909/910 for BD911/912	80 100			V
V _{CE(sat)} *	Collector-Emitter Saturation Voltage	I _C = 5 A I _C = 10 A	I _B = 0.5 A I _B = 2.5 A			1 3	V V
V _{BE(sat)} *	Base-Emitter Saturation Voltage	I _C = 10 A	I _B = 2.5 A			2.5	V
V _{BE} *	Base-Emitter Voltage	I _C = 5 A	V _{CE} = 4 V			1.5	V
h _{FE} *	DC Current Gain	I _C = 0.5 A I _C = 5 A I _C = 10 A	V _{CE} = 4 V V _{CE} = 4 V V _{CE} = 4 V	40 15 5		250 150	
f⊤	Transition frequency	I _C = 0.5 A	V _{CE} = 4 V	3			MHz

^{*} Pulsed: Pulse duration = 300 μs, duty cycle 1.5 %

Safe Operating Area

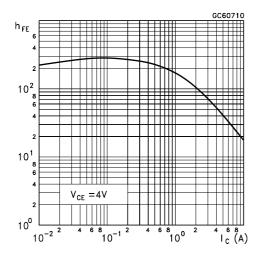


Derating Curves

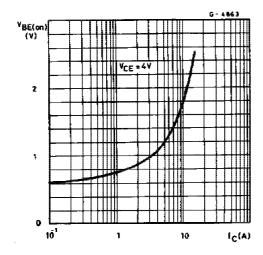


For PNP types voltage and current values are negative.

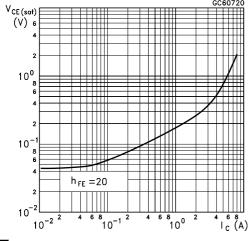
DC Current Gain (NPN type)



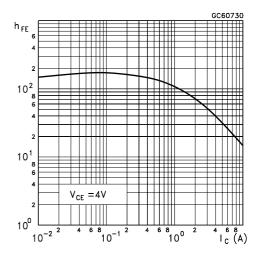
DC Transconductance (NPN type)



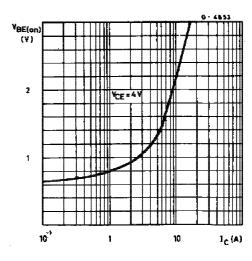
Collector-Emitter Saturation Voltage (NPN type)



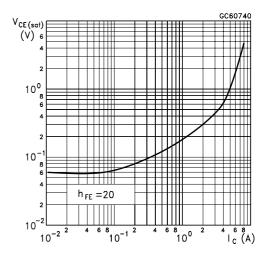
DC Current Gain (PNP type)



DC Transconductance (PNP type)

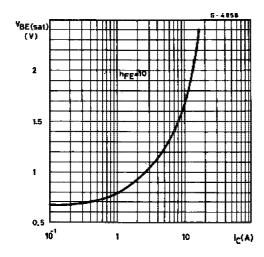


Collector-Emitter Saturation Voltage (PNP type)

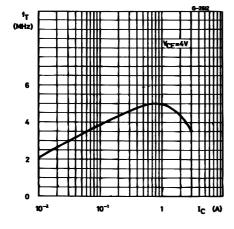


477

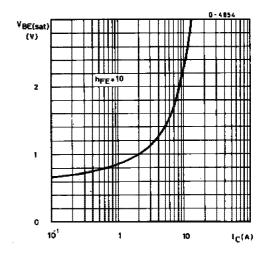
Base-Emitter Saturation Voltage (NPN type)



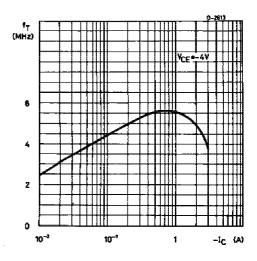
Transition Frequency (NPN type)



Base-Emitter Saturation Voltage (PNP type)

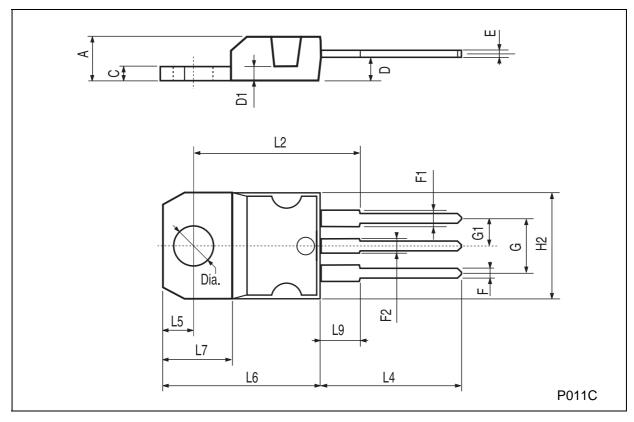


Transition Frequency (PNP type)



TO-220 MECHANICAL DATA

DIM.		mm			inch	
DIIVI.	MIN.	TYP.	MAX.	MIN.	TYP.	MAX.
А	4.40		4.60	0.173		0.181
С	1.23		1.32	0.048		0.051
D	2.40		2.72	0.094		0.107
D1		1.27			0.050	
Е	0.49		0.70	0.019		0.027
F	0.61		0.88	0.024		0.034
F1	1.14		1.70	0.044		0.067
F2	1.14		1.70	0.044		0.067
G	4.95		5.15	0.194		0.203
G1	2.4		2.7	0.094		0.106
H2	10.0		10.40	0.393		0.409
L2		16.4			0.645	
L4	13.0		14.0	0.511		0.551
L5	2.65		2.95	0.104		0.116
L6	15.25		15.75	0.600		0.620
L7	6.2		6.6	0.244		0.260
L9	3.5		3.93	0.137		0.154
DIA.	3.75		3.85	0.147		0.151



Information furnished is believed to be accurate and reliable. However, STMicroelectronics assumes no responsibility for the consequences of use of such information nor for any infringement of patents or other rights of third parties which may result from its use. No license is granted by implication or otherwise under any patent or patent rights of STMicroelectronics. Specification mentioned in this publication are subject to change without notice. This publication supersedes and replaces all information previously supplied. STMicroelectronics products are not authorized for use as critical components in life support devices or systems without express written approval of STMicroelectronics.

The ST logo is a trademark of STMicroelectronics

© 1999 STMicroelectronics – Printed in Italy – All Rights Reserved STMicroelectronics GROUP OF COMPANIES

Australia - Brazil - China - Finland - France - Germany - Hong Kong - India - Italy - Japan - Malaysia - Malta - Morocco - Singapore - Spain - Sweden - Switzerland - United Kingdom - U.S.A.

http://www.st.com

This datasheet has been download from:

www.datasheetcatalog.com

Datasheets for electronics components.